200 N VERMONT AVE LOS ANGELES, CA





Please Contact

CAMERON CROWNER

BRE LIC: 00924460

310.451.8171 X240 CCROWNER@EPSTEEN.COM

JACK FARLO

BRE LIC: 02067149

310.451.8171 X220









PROPERTY HIGHLIGHTS



200 N. Vermont Ave Los Angeles, CA



490 Apartment Units



Retail / Restaurant **Available For Lease**



High Traffic Counts Along Vermont Ave



50+ Retail Parking **Spaces**



Brand New Construction

G - 4,279 SF

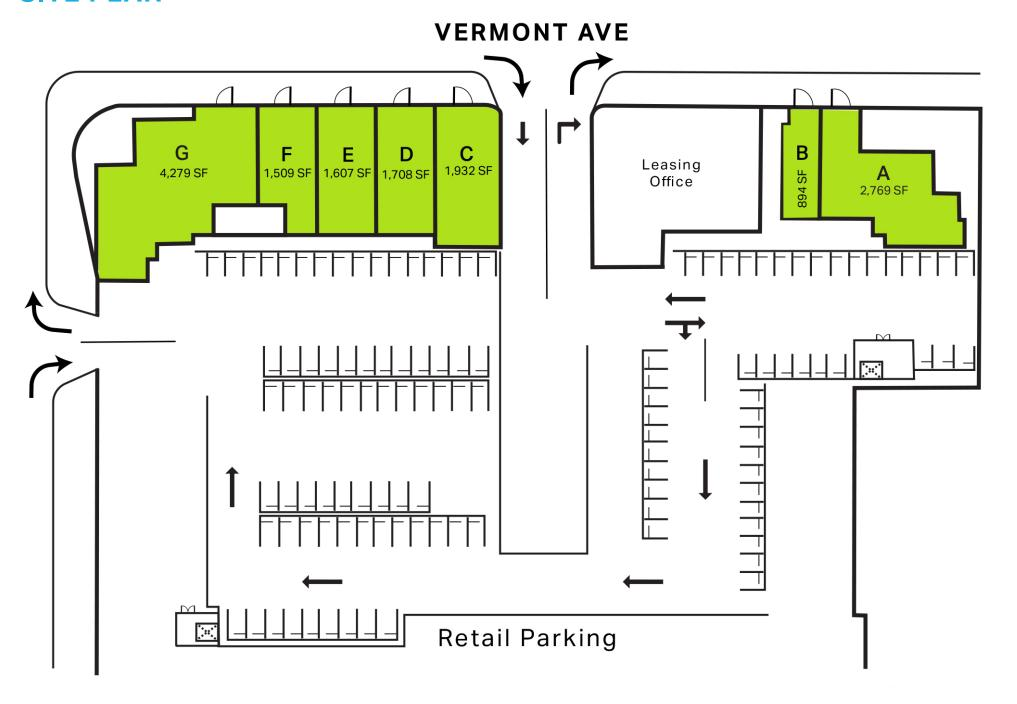


A - 2,769 SF C - 1,932 SF E - 1,607 SF

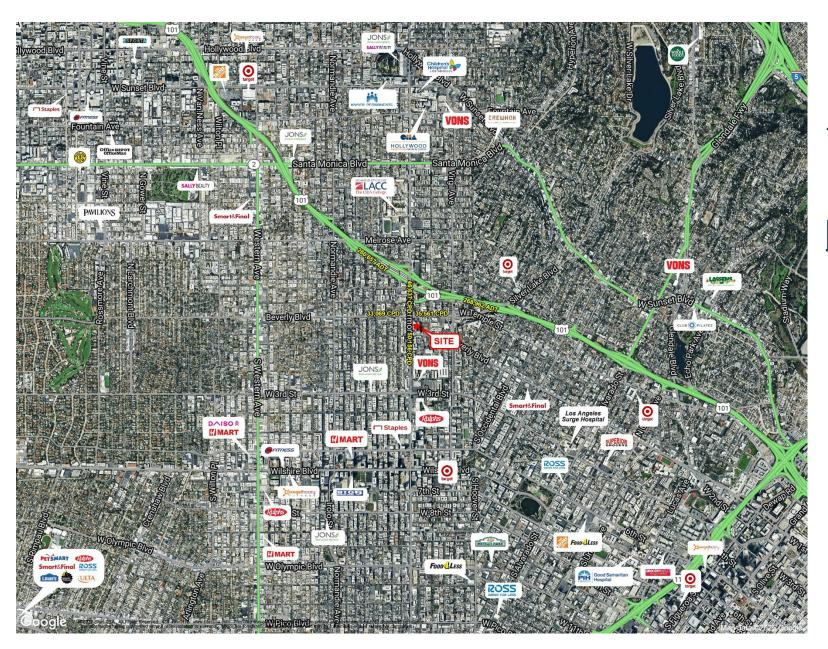
B - 894 SF D - 1,708 SF F - 1,509 SF



SITE PLAN



RETAIL AERIAL



DEMOGRAPHICS:



Population

1MILE 103,931

2 MILE 356,745

3MILE 601,974



Avg. Household Income

1MILE \$84,285

2 MILE \$90,413

3MILE \$105,491



Daytime Population

1 MILE 27,297

2 MILE 105,707

3MILE 278,411



Avg. Median Income

1MILE \$64,497

2 MILE \$65,188

3MILE \$73,526




TRAFFIC COUNTS

Vermont Ave: 96,793 CPD Beverly Blvd: 68,630 CPD











Located in the heart of Los Angeles, the neighborhood surrounding 200 N. Vermont Avenue offers a dynamic mix of culture, commerce, and connectivity. Nestled between Koreatown and East Hollywood, this bustling area boasts high foot traffic, diverse dining options, and a thriving retail scene. With convenient access to major freeways and the Metro Red Line, businesses benefit from excellent visibility and a steady stream of local and commuter customers. The area's energetic atmosphere, combined with ongoing development and strong demographic growth, makes it a prime destination for retailers looking to establish a presence in one of L.A.'s most exciting commercial corridors.